

HIGH CAPABILITY HORIZONTAL MACHINING CENTER


NHM


5000 · 6300 · 8000



NHM 5000 · 6300 · 8000

NHM Series provides the largest machining specifications and production capabilities in its class including powerful cutting capabilities for satisfying diversified needs for production of customers. The integrated structure of the box-type guideway is the optimal structure of excellent production capabilities for machining various materials from common parts to metal hard of cutting with its high rigidity capacity required for powerful cutting process. In addition, replacement speed of tools and palettes at servo motor driving for keeping non-cutting time minimal improves reliability and productivity.





HIGH RIGIDITY ONE-PIECE BED

 The high rigidity one-piece bed supports heavy duty cutting with the adoption of Finite Element Method (FEM) analysis.

HIGH PRODUCTIVITY AND RELIABILITY

 The servo-driven automatic tool changer (ATC) and automatic pallet changer improve parts durability and maintainability, leading to improved product quality. Compatibility with the pallet extension system and minimized idle time ensure even higher productivity.

USER-FRIENDLY FUNCTIONS

 Various new user-friendly functions have been introduced to reduce the operator's work load

BASIC STRUCTURE | TRAVEL AXIS

The machine of one-piece structure of the bed and the column yields high productivity.

High rigidity bed structure

NHM Series is designed for keeping high stability and durability intact through FEM technologies; the series ensures continuous powerful cutting power with the structure applied with M- and W-type ribs.



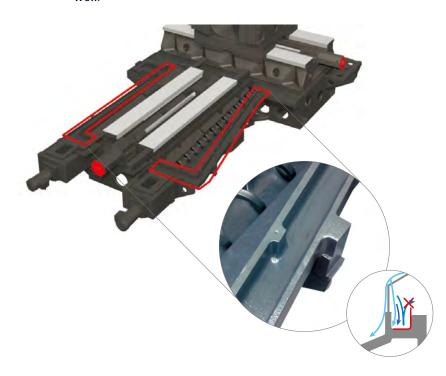
W-type rib



M-type rib

Double-wall configuration

The main body of the system is designed in double wall structure for preventing leak of cutting oil: This design allows easy maintenance and improves productivity as well.



Strong feed axis structure

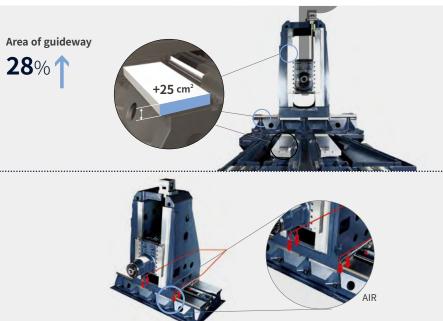
The extended box-type guideways are applied to all of the axes for providing higher rigidity, and the optimal dynamic rigidity of the main sliding parts further improve capabilities of strong cutting.

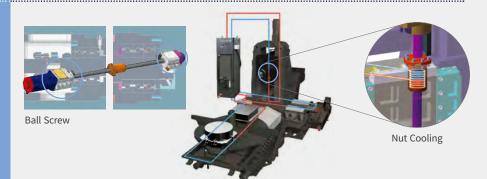
Half-floating air structure of feed system

The half-floating air structure mitigates friction resistance during feed along the X axis resulted form the mass of the spindle and the column for improving accuracy of positioning and repeatability.

Powerful ball screw and thermal displacement control

The 3-row bearing applied with the rigid coupling keeps precision and rigidity for individual axes high, and high accuracy is implemented by controlling thermal displacement by the ball screw locking devices and the nut cooling system on the all of the axes.





SPINDLE

The high power gear-driven spindle of NHM Series yields excellent rigidity for diverse materials.

Powerful spindle

Designed to minimize vibration and thermal error while offering rapid acceleration and deceleration, the spindle guarantees excellent cutting performance from steel to nonferrous metal parts



Max. spindle speed

NHM 5000 / NHM 6300 / NHM 8000

6000 r/min

Max. spindle motor power

NHM 5000

15/**25** kW 20.1/33.5 Hp

NHM 6300 / NHM 8000

22/**35** kW 29.5/46.9 Hp

Max. spindle motor torque

NHM 5000

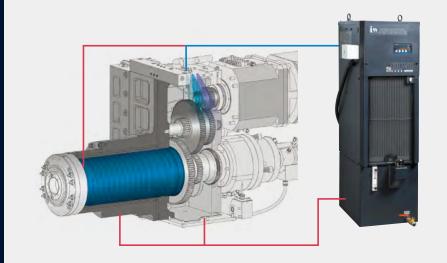
1034 N·m 25.8 ft-lb

NHM 6300 / NHM 8000

1732 N·m 1277.5 ft-lb

Spindle cooling system

The spindle temperature is kept uniform by the cooling system. The temperature sensor controls temperature of the jacket surrounding the spindle as well as the temperature of oil circulating about the spindle bearing, the gear and the motor flange for ensuring stable and precise machining.



Dual contact tool system

Tool rigidity is enhanced by the firm clamping of the spindle. Tool lifecycle and cut-surface roughness have been improved as a result of the reduced vibration realized by the dual contact spindle.

Tool type

ISO #50



AUTOMATIC PALLET CHANGER (APC)

The servo-driven APC boasts high reliability with its stable, accurate performance and reduced rejection ratio.

Improved pallet and APC system

The servo-driven APC system realizes increased productivity with fast and accurate pallet change. In addition to its excellent reliability, the improved APC has more space for the operator's convenience.

Pallet change time

NHM 5000


8.5 s

NHM 6300

12 s

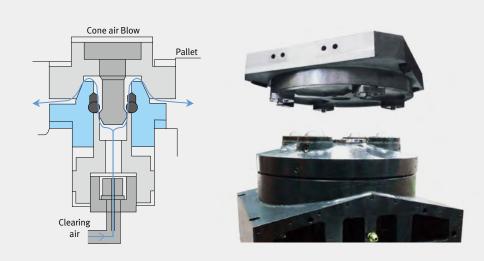
NHM 8000


16 s



Cone air blower

As a mechanism designed for precise pallet position repeatability, the cone air blower injects high-pressure air into the table fixing pin connecting the table and the pallet in order to remove chips from the pin and guaranteeing them seating at the correct positioning of the workpiece.





Max. Workpiece Size

The NHM Series provides more space for heavier and larger workpieces.

Max. workpiece size (D X H)							
NHM 5000	mm (inch)	Ø 850 x 1100 (33.5 x 43.3)					
NHM 6300	mm (inch)	Ø 1050 x 1350 (41.3 x 53.1)					
NHM 8000	mm (inch)	Ø 1450 x 1550 (57.1 x 61.0)					
Max. workpiece weight (W)							
NHM 5000	kg (lb)	800 (1763.7)					
NHM 6300	kg (lb)	1200 (2645.5)					
NHM 8000	kg (lb)	2000 (4409.2)					

CUTTING PERFORMANCE

The NHM Series realizes excellent machining performance thanks to its improved structure and comprehensive tooling system.

High cutting power

High-rigidity machining can be carried out with precision accuracy and diverse functions.

(Motor power: 25 / 15 kW (33.5 / 20.1 Hp)) **NHM 5000** Face mill Carbon steel (SM45C) 8 mm (0.31 ineh) ø125mm (3.94 inch) Face mill (8Z) **Machining rate** Spindle speed **Feedrate** cm³/min (in³/min) mm/min (ipm) 100 mm (3.94 inch) r/min 740 (452) 500 925 (36.4) End mill Carbon steel (SM45C) ø80mm (3.15 inch) U-Drill (2Z) **Machining rate** Spindle speed **Feedrate** cm³/min (in³/min) r/min mm/min (ipm) 465 (28.4) 600 92.5 (3.6)

NHM 6300 / 8000

Face mill Carbon steel (SM45C)

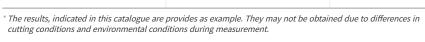
ø125mm (4.9 inch) (Face mill (8Z)

Machining rate	Spindle speed	Feedrate
cm³/min (in³/min)	r/min	mm/min (ipm)
1045 (85.7)	564	1759 (69.3)

End mill Carbon steel (SM45C)

ø85mm (3.35 inch) U-Drill (2Z)

Machining rate cm³/min (in³/min)	Spindle speed r/min	Feedrate mm/min (ipm)
767 (46.8)	674	135 (5.3)



(0.31 ineh) 100 mm (3.94 inch)

(Motor power: 35 / 22 kW (29.5 / 16.9 Hp))

Productivity

High Productivity

10 % Down

• Component of automobile: Carrier middle

Material: Cast ironNo. of tools: 21

Cycle time

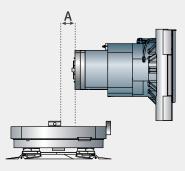




MAGAZINE

The servo-driven ATC provides high reliability and reduces tool change time.





Servo-driven ATC

The ATC is capable of handling weight from 25kg to 30kg at high speed using a servo motor, and fast tool indexing and spindle positioning.

Max. tool diameter x max. tool length								
Model	Unit	Jnit BT/CT/DIN HSK						
NHM 5000	mm (inch)	320 x 530 (12.6 x 20.8)	320 x 600 (12.6 x 23.6)					
NHM 6300	mm (inch)	320 x 630 (12.6 x 24.8)	320 x 700 (12.6 x 27.6)					
NHM 8000	mm (inch)	320 x 630 (12.6 x 24.8)	320 x 700 (12.6 x 27.6)					
Tool change time	(tool weight o	f less than 12 kg (26.5 lb))						
Model	Unit	Tool to tool	Chip to chip					
NHM 5000	S		6.4 s					
NHM 6300	S	2 s	6.7 s					
NHM 8000	S		8 s					

Convenient short tool cutting

The distance between the spindle and the center of the pallet has been reduced for heavier-duty cutting with shorter tools.

Features


- Increased tool rigidity with a larger diameter
- Innovative improvement of ATC repeatability
- Minimal Z axis displacement at high speed
- Increased tool service life

Tool magazine for diverse types of tools, including chain and matrix tool types

The NHM Series provides 60 tools as a standard feature, and up to 376 tools as an option

Chain type magazine

60 ea
90 ea option
120 ea option



196 ea

256 ea

316 ea

376 ea



STANDARD | OPTIONAL SPECIFICATIONS

A range of options is available to suit individual requirements.

Description	Features		NHM 5000	NHM 6300	NHM 8000
	60 ea		•	•	•
ool magazine	90 ea		0	0	0
No. of tool stations)	120 ea		0	0	0
	150 ea		0	0	0
	BT50		•	•	•
	CAT50		0	0	0
ype of tool shank	DIN50		0	0	0
	HSK A-100		0	0	0
list collector	Mist collector		0	0	0
	C000 m/m:im	15 / 25 kW (20.1 / 33.5 Hp)	•		
م المسام	6000 r/min	22 / 35 kW (29.5 / 46.9 Hp)			•
pindle	0000 -/	30 / 37 kW (40.2 / 49.6 Hp)	0		
	8000 r/min		0	0	0
		2X2	0	0	0
	Lludge all a flat and the	4X4	0	0	0
ydraulic fixtures	Hydraulic fixture line	6X6	0	0	0
		8X8	0	0	0
	Hydraulic fixture unit		0	0	0
Automatic workpiece measurement device	OMP60_RENISHAW		0	0	0
	RMP60_RENISHAW		0	0	0
Auto tool measuring device	BK MIKRO		0	0	0
	NEEDLE SWING TYPE		0	0	0
	OMRON (Limit Switch	Гуре)	0	0	0
	TS27R		0	0	0
	NC 4		0	0	0
	Linear scale (X-axis)		0	0	0
ccuracy	Linear scale (Y-axis)		0	0	0
	Linear scale (Z-axis)		0	0	0
		HINGED Type	0	0	0
	Chip conveyor	SCRAPER Type	0	0	0
hip Handling System		DRUM Type	0	0	0
	Chip bucket		0	0	0
	FLOOD		•	•	•
	FLUSHING		•	•	•
	SHOWER		0	0	0
		1.5 kW 2.0 MPA (2 Hp 290 psi)	0	0	0
	TSC	3.0 kW 3.0 MPA (4 Hp 435.1 psi)	0	0	0
oolant		7.5 kW 7.0 MPA (10 Hp 1015.3 psi)	0	0	0
	Coolant gun		0	0	0
	Oil skimmer		•	•	•
	MQL System		0	0	0
		Sensing level - Low / High*	0	0	0
	Index table (1° control)		•	•	•
able	Rotary table (0.001° co	ntrol)	0	0	0
	Tap pallet		•	•	•
allet	T-Slot pallet		0	0	0
_	Pallet air seat		0	0	0
ilR	AIR GUN		0	0	0
MPG	Portable MPG		•	•	•

^{*} Please contact DN Solutions for detailed specification information. *Special Quotation.

^{**}When using a semi-synthetic type or synthetic type, contact our sales representative or service center in advance.

[●] Standard ○Optional X Not applicable

PERIPHERAL EQUIPMENT


Chip conveyor option



Environmentally-friendly equipment



Cutting oil cooling system option



Measurement systems



device I (BK 9) option



Auto tool damage detection device II (OMRON) option



Automatic tool measuring device(TS 27R) option

Linear scale feedback system option



Chip disposal system



Flushing coolant



Flood coolant



Shower coolant option



Coolant gun option



Coolant spray gun on the spindle



Screw conveyor



MQL system option Misting device



Spindle-through coolant spray device


APPLICATION

We offer a wide range of solutions that can be optimized to suit our customer's needs.

Clamping fixtures

The following hydraulic and pneumatic fixture options are available for workpiece set up.

A variety of preparations for workpiece clamping fixtures (hydraulic/pneumatic) option

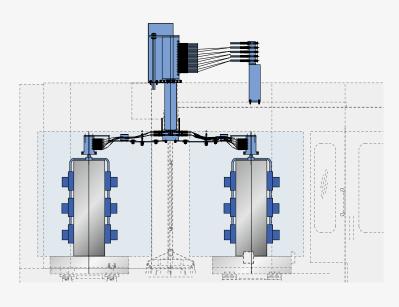


Hydraulic/pneumatic fixture pot

•A/B Line: 2, 4, 6, 8 Pairs (Including solenoid valve) •P/T Line: 2, 4, 6, 8 Pairs (Excluding solenoid valve)

Clamping fixture hydraulic motor

- •2.2 kW(3.0 HP) / 7MPa •3.7 kW(5.0 HP) / 15MPa •5.5 kW(7.4 HP) / 21MPa •3.7 kW / 15MPa •5.5 kW / 21MPa
- * Please provide us with detailed specifications on the order sheet.



MULTI-PALLET SYSTEMS

DN Solutions's linear pallet system (LPS) and multipallet system (RPS) provides users with maximized productivity, rapid installation and commissioning, and easy maintainability.

Linear pallet system [LPS II]


option

Designed to provide users with an optimised system, the LPSII linear pallet systems designed and constructed by DN Solutions, offering outstanding flexibility, including system extension and layout change.



Features

- Easy for system extension
- Sufficient workpiece space for high level of work efficiency
- Stable and efficient system operation
- Faster installation and commissioning
- Applicable to all HMC Series machines
- Excellent maintainability



LPS II Model	LPS 500 II	LPS 630 II	LPS 800 II				
Available Model	NHM 5000 NHM 6300 NHM 800						
Forking type	Twin Fork type						
No. of machines		1 - 7					
No. of setup stations		1 - 4					
No. of pallets	12 ~ 70	10 ~ 70	8 ~ 70				
Dimensions (L x W)	7824 x 2400 mm						

LPS standard control software

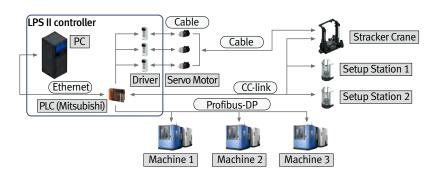
- Easily-storable basic information for flexible production.
- Platform management software for rapid production and changes in quantity.
- LPS management solution for fast and flexible production and sudden changes in quantity.

Production management system [DPMS]

The DPMS is an operating system designed to ensure effective control and management of the LPS. The main window provides a solution that enables a flexible and rapid response to changes in output.



System outline



MULTI-PALLET SYSTEMS

Round pallet system [RPS]

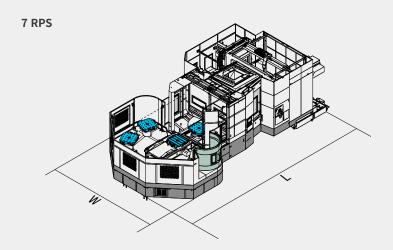
option


Compared with standard machines that use 2-pallet type APCs, the RPS can automatically handle 7 to 9 pallets for an extended period. This function enables small quantity batch production using machining scheduling.

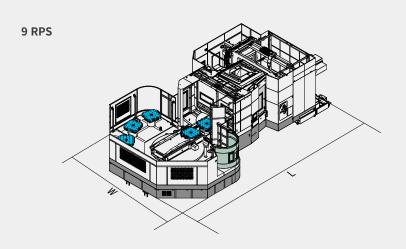
ROUND PALLET SYSTEM

The DPMS is an operating system for effective control and management of the RPS. The functions of the DPMS include scheduled operation, data input, and setting change.









System Options

	Unit	NHM 5000		NHM	6300	NHM 8000		
		7- RPS	9 - RPS	7- RPS	9 - RPS	7- RPS	9 - RPS	
No. of pallets	pcs.	7	9	7	9	7	9	
Foot print (Length)	mm (inch)	9490 (373.6)	10140 (399.2)	10560 (415.7)	11000 (433.1)	16010 (630.3)	17150 (675.2)	
Foot print (Width)	mm (inch)	4220 (166.1)	4430 (174.4)	4780(188.2)	5770 (227.2)	5920 (233.1)	6600 (259.8)	

FANUC 31i PLUS

Fanuc 31i Plus maximizes customer productivity and convenience.

15" Touch screen + New OP

DN Solutions Fanuc 31iB/B5 Plus' operation panel enhances operating convenience by incorporating common-design buttons and layout. It features a Qwerty keyboard for fast and easy data input and operation.

Fanuc 31i Plus

USB and PCMCIA card QWERTY keyboard



iHMI touchscreen

iHMI provides an intuitive interface that uses a touchscreen for quick and easy operation.

Range of applications

Providing various applications related to planning, machining, improvement and utility, for customer convenience.



NUMERIC CONTROL SPECIFICATIONS

FANUC

	Item	Specifications	F31iB PLUS NHM
	Controlled axes		4 (X,Y,Z,B)
Controlled axis	Simultaneously controlled axes		4 (A,1,2,D)
Lond offer axis	Additional controlled Axis	Add 1 Axis (5th Axis)	4 axes
	Fast data server	Add TAXIS (StiTAXIS)	
	Memory card input/output		•
Data input/output	USB memory input/output		•
outu mput/output	Large capacity memory(2GB)*2	Note *2) Available Option only with 15" Touch LCD (iHMI Only)	0
	Embedded Ethernet	,,,,,,,,,,,,,,,,,,,,,,,,,,,,,,,,,,,,,,,	•
Interface function	Fast Ethernet		0
	Enhanced Embedded Ethernet function		•
	DNC operation	Included in RS232C interface.	•
Operation	DNC operation with memory card		•
	Workpiece coordinate system	G52 - G59	•
	Addition of workpiece coordinate system	G54.1 P1 X 48 (48 pairs)	•
Program input	Tool number command	(15 15 15 15 15 15 15 15	T4 digits
	Tilted working plane indexing command	G68.2 TWP	0
	Al contour control I	G5.1 Q , 40 Blocks	X
	Al contour control II	G5.1 Q , 200 Blocks	X
Feed function	Al contour control II	G5.1 Q , 600 Blocks	•*
	Al contour control II	G5.1 Q_, 1000 Blocks	O*
	High smooth TCP	00,12 Q	X
	EZ Guidei (Conversational Programming Solution)		•
Operation Guidance	iHMI with Machining Cycle	Note *1) Only with 15" Touch LCD standard	•
Function	EZ Operation package		•
Setting and display	CNC screen dual display function		•
	FANUC MT Connect		•
Network	FANUC OPC UA		•
		15" color LCD	X
	Display unit	15" color LCD with Touch Panel	•
		640M(256KB)_500 programs	Х
		1280M(512KB)_1000 programs	Х
		2560M(1MB)_1000 programs	Х
		5120M(2MB)_1000 programs	X
Others	Part program storage size & Number of	10240M(4MB)_1000 programs	•
	registerable programs	20480M(8MB)_1000 programs	0
	3 1	2560M(1MB)_2000 programs	0
		5120M(2MB)_4000 programs	0
		10240M(4MB)_4000 programs	0
		20480M(8MB)_4000 programs	<u>o</u>

EZ WORK

The software developed by DN Solutions features numerous functions designed for convenience and ease of operation.

EZ work

The EZ work package delivers speed and efficiency. This menu-driven innovation not only helps customers reduce setup times, but also simplifies common tasks and procedures, reducing the potential for errors. EZ work reduces operating time, protects machinery, enhances quality and speeds up maintenance interventions.

Tool support functions



Tool management I

- Tool magazine control
- Tool state display
- Fastems Tool Add/Remove Function



Tool management II optor

- Tool magazine control
- Tool life management
- Tool life prediction Tool state control
- Balluff Tool ID function



Tool load monitor option

- Detection of tool damage
- Detection of abnormalities during operation
- Detection of no-load air cutting

Productivity improvement functions



Adaptive Feed Control

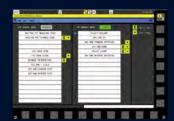
Function to control feedrate so that the cutting can be carried out at a constant load



APC Setting Screen

A simple automation function that supports automatic processing of the next pallet by setting the processing program for each pallet of the equipment including APC in advance

Pallet magazine support functions



PMC Soft Panel Switch

Manual operations that occur continuously in each stages for APC,ATC change command

Operation support, Help desk functions



Operation rate

- Measure various machine operating rate
- Support 3 shift operation
- calculate and save 30 days operating rate
- Show data for a specific period



Pattern Cycle

A function to automatically create frequently used part programs.



Renishaw GUI

Renishaw tool length measuring and compensate function



Spindle Warm Up

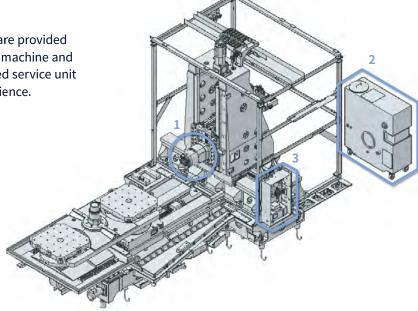
A function that assists spindle warm-up for spindle life when the spindle has not been used for a certain period of time

CONVENIENT OPERATION

Ergonomic design guarantees users' convenience and safety.



Internal footings and an anti-door-lock function are provided to prevent the operator from being locked in the machine and to guarantee the operator's safety. The centralized service unit and screen panel enhance the operator's convenience.



1. Flushing system to remove chips from the spindle top and slide cover.



Coolant through spindle function for enhanced productivity option



Centralized utility service unit

The utilities service unit is centralized for convenient maintainability.



ATC screen panel provides easy tool data entry at the tool magazine area



Safety has been improved with machine internal footings



Anti-door lock device



User Convenience

Swiveling Operating Panel

The operating panel can swivel by 90°, and displays various alarm messages concerning machine and controller error, enhancing the operator's convenience.



Portable MPG

The portable MPG allows the user to set up workpieces more easily.



PCMCIA Card

The PCMCIA card enables uploading and downloading of the NC program, NC parameters, tool information, and ladder programs, and also supports DNC operation.

USB Port

Upload/download of NC software programs, NC parameters, tool information and ladder program using a USB drive is allowed, but DNC operation is not supported.

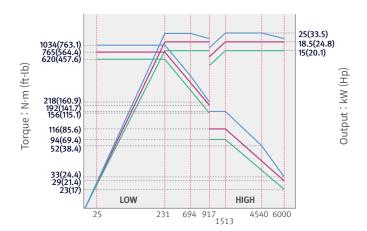


POWER | TORQUE

NHM 5000

Spindle Speed: 6000 r/min

Spindle Motor: 25 / 15 kW (33.5 / 20.1 Hp)

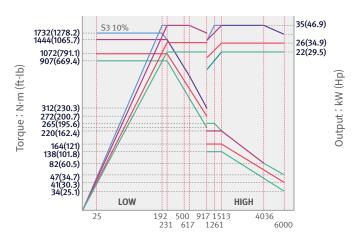


Spindle speed: r/min

NHM 5000 , NHM 6300 / 8000

Spindle Speed: 6000 r/min

Spindle Motor: 35 / 22 kW (46.9 / 29.5 Hp)

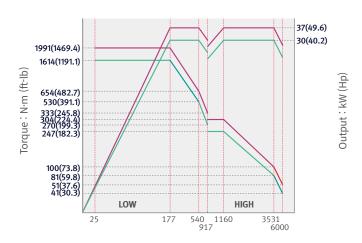


Spindle speed: r/min

NHM 5000 / 6300 / 8000 potent

Spindle Speed: 6000 r/min

Spindle Motor: 37 / 30 kW (49.6 / 40.2 Hp)

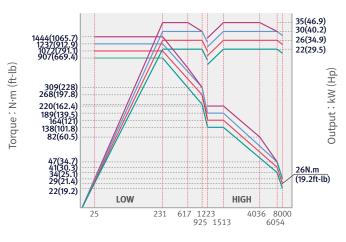


Spindle speed: r/min

NHM 5000 / 6300 / 8000

Spindle Speed: 8000 r/min

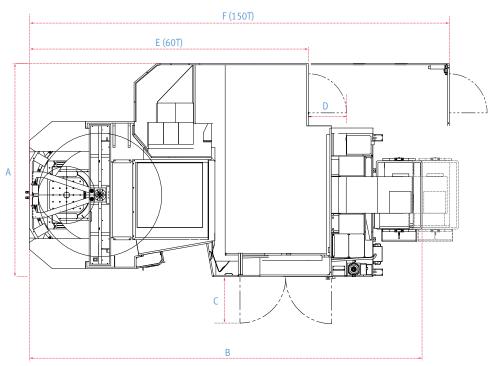
Spindle Motor: 35 / 22 kW (46.9 / 29.5)



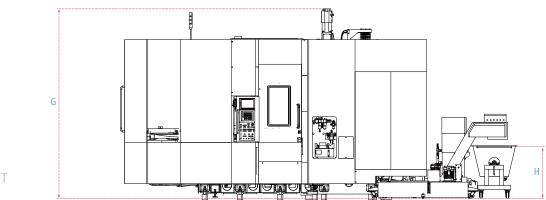
Spindle speed: r/min

DIMENSIONS

Units : mm (inch)



TOP



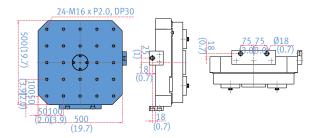
FRONT

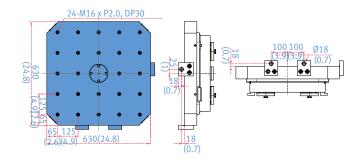
Model	Α	В	С	D	E	F	G	Н
NHM5000	3670 (144.5)	6830 (268.9)	660 (25.9)	745 (29.3)	4675 (184.1)	7305 (287.6)	3330 (131.1)	1085 (42.7)
NHM6300	3930 (154.7)	7300 (287.4)	660 (25.9)	745 (29.3)	5145 (202.6)	7745 (304.9)	3495 (137.6)	1085 (42.7)
NHM8000	4325 (170.3)	8265 (325.4)	660 (25.9)	745 (29.3)	6000 (236.2)	8630 (39.8)	3760 (148)	1085 (42.7)

NHM 5000 Units: mm (inch)

STANDARD SPECIFICATIONS ($500 \times 500(19.7X19.7)$)

OPTIONAL SPECIFICATIONS (630 \times 630(24.8X24.8))

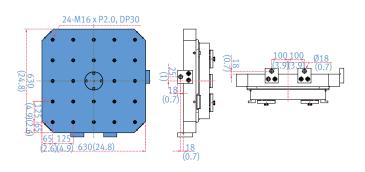


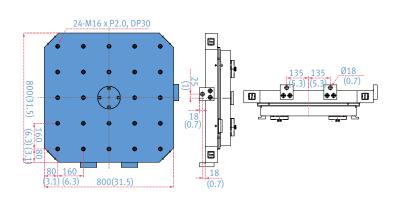


NHM 6300

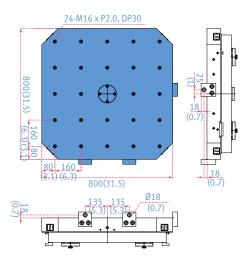
STANDARD SPECIFICATIONS (630 \times 630(24.8X24.8))

OPTIONAL SPECIFICATIONS (800 \times 800(31.5X31.5))





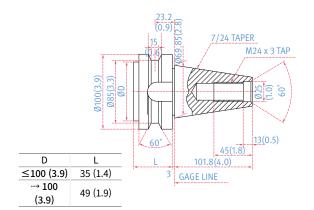
NHM 8000

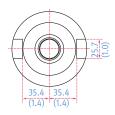


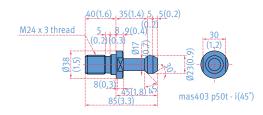
^{*} Some peripheral equipment can be placed in other areas.

TOOL SHANK

BT50
Units: mm (inch)

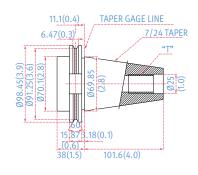


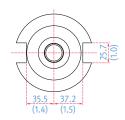


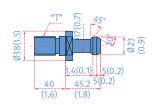


Units : mm (inch)

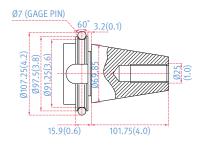
DIN50

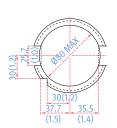


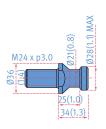




CAT50 Units: mm (inch)

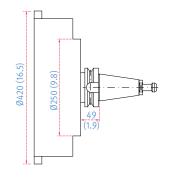


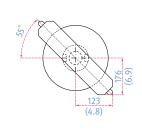




Boring bar Size

Units: mm (inch)

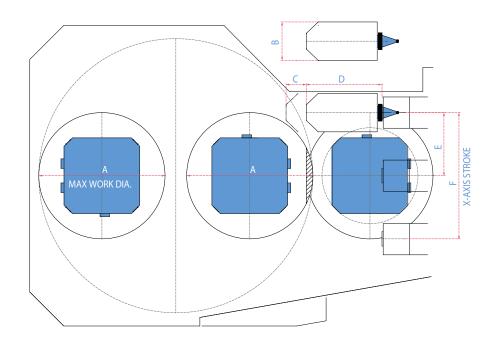


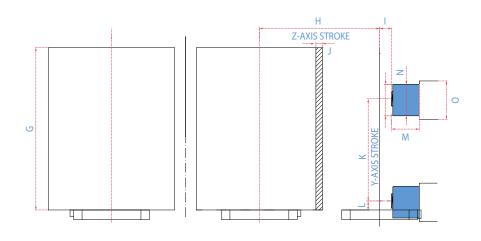


WORKING AREA

Workpiece working area

Units : mm (inch)





Model	Α	В	С	D	E	F	G	Н	ı	J	K	L	М	N	0
NHM 5000	Ø850	Ø320	168	530	400	800	1100	850	100	5	750	75	230	Ø260	Ø320
	(33.5)	(12.6)	(6.6)	(20.9)	(15.7)	(31.5)	(43.3)	(33.5)	(3.9)	(0.2)	(29.5)	(3.0)	(9.1)	(10.2)	(12.6)
NHM 6300	Ø1050	Ø320	168	630	525	1050	1350	1000	100	55	900	75	230	Ø260	Ø320
	(41.3)	(12.6)	(6.6)	(24.8)	(20.7)	(41.3)	(53.1)	(39.4)	(3.9)	(2.2)	(35.4)	(3.0)	(9.1)	(10.2)	(12.6)
NHM 8000	Ø1450	Ø320	168	630	700	1400	1550	1200	150	5	1050	75	230	Ø260	Ø320
	(57.1)	(12.6)	(6.6)	(24.8)	(27.6)	(55.1)	(61.0)	(47.2)	(5.9)	(0.2)	(41.3)	(3.0)	(9.1)	(10.2)	(12.6)

^{*} Some peripheral equipment can be placed in other areas.

MACHINE SPECIFICATIONS

Description			Unit	NHM 5000	NHM 6300	NHM 8000	
Cutting Capacity		X-axis	mm (inch)	800 (31.5)	1050 (41.3)	1400 (55.1)	
	Travel	Y-axis	mm (inch)	700 (27.6)	850 (33.5)	1050 (41.3)	
	distance	Z-axis	mm (inch)	850 (33.5)	1000 (39.4)	1200 (47.2)	
	Distance from spin	dle nose to table center	mm (inch)	100 ~ 950 (3.9 ~ 37.4)	100 ~ 1100 (3.9 ~ 43.3)	150 ~ 1350 (5.9 ~ 53.1	
		dle center to table top	mm (inch)	75 ~ 775 (2.9 ~ 30.5)	75 ~ 925 (2.9 ~ 36.4)	75 ~ 1125 (2.9 ~ 44.3)	
Feed Rate		X-axis	m/min (ipm)	30 (1:		24 (944.9)	
	Rapid feed rate	Y-axis	m/min (ipm)	30 (1:	•	24 (944.9)	
	.,	Z-axis	m/min (ipm)	30 (1:	•	24 (944.9)	
	Cutting feed rate	2 4/10	mm/min (ipm)	15000		12000 (472.4)	
Pallet	Pallet type		,	19000	24-M16 × P2.0	12000 (11211)	
ruttet	Pallet indexing ang	τΙΔ	deg		1 {0.001}		
	Max. loading capac		kg (lb)	800 (1763.7)	1200 (2645.5)	2000 (4409.2)	
	Max. workpiece siz	<u> </u>	mm (inch)	Ø 850 x 1100 (Ø 33.5 / 43.3)	Ø 1050 x 1350 (Ø 41.3 / 53.1)	Ø 1450 x 1550 (Ø 57.1 / 61)	
	Pallet size		mm (inch)	500 x 500 (19.7 x 19.7)	630 x 630 (24.8 x 24.8)	800 x 800 (31.5 x 31.5)	
Spindle	Max spindle speed		r/min		6000 {8000}		
Taper specification Max. torque			<u> </u>		ISO #50, 7/24 TAPER		
				1034 {1444} (368.8 {1065})	·	(1277.5 {1065})	
Auto Pallet Changer (APC)	No. of pallets		ea		2		
	Pallet change time		S	8.5	12	16	
	APC indexing angle		deg		90	·	
Automatic	Tool shank type		6	BT50 {CAT50 / DIN50 / HSK-A100}			
Tool		Chain type	ea	60 {90 / 120 / 150}			
Changer (ATC)	Tool storage capacity	Matrix type	ea	{196 / 256 / 316 / 376}			
(· · · · · ·)	Max. tool diameter	W/O adjacent tool	mm (inch)	320 (12.6)			
		With adjacent tool	mm (inch)	130 (5.1)			
	Max. tool length		mm (inch)	530 (20.8) (BT / CAT / DIN), 600 (HSK)	630 (24.8) (BT / CAT / DIN), 700 (HSK)	630 (24.8) (BT / CAT / DIN), 700 (HSK)	
	Max. tool weight		kg (lb)	30 (66)			
	Max. tool moment		N·m (ft-lbs)	34.3 (25.3)			
	Tool change time (weighing less than		S	2			
	Tool change time (weighing less than		S	6.4	6.7	8	
Motor	Spindle motor pow	ver	kW (Hp)	25 / 15 {35 / 22} (33.5 / 20.1 {46.9 / 29.5})	35 / 22 (4	6.9 / 29.5)	
Power	Power consumptio	n	kVA	60	7	0	
Source	Compressed air pr	essure	Mpa (psi)		0.54 (78.3)		
Tank	Coolant tank capac	city	L (galon)	825 (217.9) 925 (244.4)			
Capacity	Lubricant tank cap	acity	L (galon)				
Machine	Height		mm (inch)	3330 (131.1)	3495 (137.6)	3760 (148)	
Dimensions	Length		mm (inch)	6075 (239.2)	6522 (256.8)	7380 (290.6)	
	Width		mm (inch)	3670 (144.5)	3930 (154.7)	4325 (170.3)	

RESPONDING TO CUSTOMERS ANYTIME, ANYWHERE

DN Solutions Global Network

DN Solutions provides systems-based professional support services, before and after the machine tool sale, by responding quickly and efficiently to customers. By supplying spare parts, product training, field service and technical support, we provide the expert care, attention and assistance our customers expect from a market leader.

Global sales a	nd service support network	51	Technical centers Technical center, Sales support, Service support, Parts support
4	Corporations	200	Service posts
155	Dealer networks	3	Factories



CUSTOMER SUPPORT AND SERVICES

We're there for you whenever you need us.

We help our customers operate at maximum efficiency by providing them with a range of tried, tested and trusted services - from pre-sales consultancy to post-sales support.



Field services

- On-site service
- · Machine installation and testing
- Scheduled preventive maintenance
- Machine repair service



Parts supply

- Supplying a wide range of original DN Solutions spare parts
- Parts repair service



Training

- Programming, machine setup and operation
- Electrical and mechanical maintenance
- Applications engineering



Technical support

- Supports machining methods and technology
- Responds to technical queries
- Provides technical consultancy









Head Office

22F T Tower, 30, Sowol-ro 2-gil Jung-gu, Seoul, Korea, 04637 Tel +82-2-6972-0370/0350 Fax+82-2-6972-0400

DN Solutions America

19A Chapin Road, Pine Brook New Jersey 07058, United States Tel: +1-973-618-2500

Fax:+1-973-618-2501

DN Solutions Europe Emdener Strasse 24, D-41540 Dormagen, Germany Tel: +49-2133-5067-100 Fax: +49-2133-5067-111

DN Solutions India

No.82, Jakkuar Village Yelahanka Hobil, Bangalore-560064 Tel: + 91-80-2205-6900 E-mail: india@dncompany.com

*DN Solutions China*Room 101,201,301, Building 39 Xinzhuan
Highway No.258 Songjiang District
China Shanghai (201612)

Tel: +86 21-5445-1155 Fax: +86 21-6405-1472

Sales inquiry

sales@dncompany.com

^{*} Specifications and information contained within this catalogue may be changed without prior notice.



dn-solutions.com

^{*} For more details, please contact DN Solutions.